**Appendix 1: CUHK Hong Kong Quality of Life Index** Note 1

	2002 Base year	2004	2005	2006	2007	2008	2009	2010	2011	2012	2013	2013 compared with 2012
Social sub-index												
Standardized mortality rate (per 1000 standard population)	4.76	4.76	4.76	5.14	5.14	5.14	5.26	5.26	5.51	5.51	5.76#	Better
Life expectancy at birth (in year)	4.76	4.78	4.77	4.82	4.81	4.82	4.84	4.85	4.88	4.88	4.89#	Better
3. Public expenditure on health as a proportion (in percent) of the GDP	4.76	4.76	4.05	3.70	3.88	3.59	3.77	3.59	3.43	3.68	3.92#	Better
Notification rate of notifiable infectious diseases (per 1000 population)	4.76	5.83	5.81	5.35	4.86	6.48	0.78	5.67	5.58	6.46	6.16	Worse
5. Stress index	4.76	5.74	6.05	5.98	6.05	5.69	5.71	5.92	5.83	5.89	5.93	Better
General life satisfaction index	4.76	5.03	5.23	5.35	5.25	5.12	5.31	5.31	5.19	5.24	5.31	Better
7. Press freedom index	4.76	4.77	4.83	4.83	4.95	4.93	4.93	4.87	4.85	4.79	4.69	Worse
8. Press criticism index	4.76	4.33	3.75	3.68	3.90	3.98	3.77	3.96	4.11	4.23	4.55	Better
Government performance index	4.76	6.29	8.08	8.39	8.73	6.21	6.91	6.60	5.62	6.17	5.72	Worse
10. Overall crime rate (per 1000 population)	4.76	4.45	4.71	4.51	4.58	4.75	4.81	4.95	4.98	5.03	5.23	Better
Social sub-index	47.62	50.74	52.04	51.75	52.15	50.71	46.09	50.98	49.98	51.90	52.16	Better
Economic sub-index												
11. Housing affordability ratio	4.76	4.12	3.19	3.54	2.58	1.72	1.18	-0.85	-2.12	-3.49	-4.91	Worse
12. Real rental index	4.76	4.95	4.20	4.00	3.51	2.98	3.87	2.94	2.52	2.37	2.09	Worse
13. Unemployment rate	4.76	5.14	5.92	6.48	6.98	7.13	6.17	6.80	7.32	7.37	7.38	Better
14. Index of current economic conditions	4.76	6.22	6.82	6.81	7.26	5.07	5.19	5.98	5.50	5.58	5.95	Better
15. Real wage index	4.76	4.71	4.69	4.68	4.70	4.73	4.71	4.68	4.81	4.88	4.89	Better
16. Public expenditure on education as a proportion (in percent) of the GDP	4.76	4.99	4.53	4.41	4.06	3.95	5.22	3.83	3.83	3.86	4.41	Better
17. Age participation rate for first-degree programmes in local universities (in percent)	4.76	4.89	4.92	5.17	5.22	5.17	5.17	5.22	5.42	5.64	5.95	Better
Economic sub-index	33.32	35.02	34.27	35.09	34.31	30.75	31.51	28.60	27.28	26.21	25.76	Worse
Environmental sub-index												
18. Air index	4.76	4.51	4.94	4.88	4.87	4.97	5.23	5.18	5.03	5.30	5.17*	Better
19. Water index	4.76	5.01	5.16	5.17	5.16	5.23	5.21	5.39	5.57	5.48	5.48*	Same
20. Noise index (per 1000 population)	4.76	5.30	6.31	6.22	6.54	6.74	6.87	7.02	7.16	7.04	7.06*	Better
21. Recycle rate of municipal solid	4.76	5.29	5.65	5.98	5.90	6.24	6.46	6.81	7.04	6.97	6.94*	Worse
waste	4.70	3.27	3.03	3.70	3.70	0.24	0.40	0.01	7.04	0.77	0.74	
Environmental sub-index	19.04	20.11	22.06	22.25	22.47	23.18	23.77	24.40	24.80	24.79	24.65	Worse
Quality of Life index	100.00	105.87	108.37	109.09	108.93	104.64	101.37	103.98	102.06	102.90	102.57	Worse

Note1 The higher the score, the better the performance of the indicator.

\* Forecasted figure

# Provisional figure

Revised figure

# Appendix 2: Composition of and Data for Compiling the CUHK Hong Kong Quality of Life Index

#### **SOCIAL SUB-INDEX**

- 1. Standardized mortality rate (per 1000 standard population)<sup>(1)</sup> refers to the number of deaths per 1000 standard population.
- 2. Life expectancy at birth (in years) refers to the life expectancy at birth for males and females.
- 3. Public expenditure on health as a proportion (in percent) of the GDP.
- 4. Notification rate of notifiable infectious diseases (per 1000 population) refers to the number of notified infectious diseases per 1000 population.
- 5. Stress index refers to the stress that the Hong Kong people are facing (base rate = 100).
- 6. General life satisfaction index refers to the degree of satisfaction of Hong Kong people with their current lives (base rate = 100).
- 7. Press freedom index refers to the degree of press freedom in Hong Kong (base rate = 100).
- 8. Press criticism index refers to the frequency of criticisms by the press of the Hong Kong Corporation, the Hong Kong SAR Government, and the People's Republic of China Government (base rate = 100).
- 9. Government performance index refers to the degree of satisfaction of Hong Kong people with the performance of Hong Kong SAR Government (base rate = 100).
- 10. Overall crime rate (per 1000 population) refers to the total number of violent and non-violent crimes reported per 1000 population.

#### **ECONOMIC SUB-INDEX**

- 11. Housing affordability ratio refers to the annual average of affordable property price (i.e. average property price times 39.9 sq. feet, divided by monthly medium income times 12).
- 12. Real rental index refers to the real rental index for the Hong Kong property market.
- 13. Unemployment rate refers to the seasonally adjusted unemployment rate (in percent).
- 14. Index of current economic conditions refers to the public attitude towards economic conditions in Hong Kong.
- 15. Real wage index<sup>(2)</sup> refers to the real wages for employees up to supervisory level (excluding managerial and professional employees) in all selected industry sectors.
- 16. Public expenditure on education as a proportion (in percent) of the GDP.
- 17. Age participation rate for first-degree programmes in local universities (in percent).

#### **ENVIRONMENTAL SUB-INDEX**

- 18. Air index refers to the daily air pollution index.
- 19. Water index refers to the percentage of rivers in Hong Kong categorized as 'good' and 'excellent' by the monitoring station.
- 20. Noise index (per 1000 population) refers to the number of noise complaints received by the Environmental Protection Department and the Police per 1000 population.
- 21. Recycle rate of municipal solid waste refers to the recycle rate (in percent) of solid waste from households and from commercial and industrial sources.

# Notes:

- Standardized mortality rate is compiled based on the world standard population published in the 1997-1999 *World Health Statistics Annual*.
- The real wage index is derived by deflating the nominal wage indices by the CPI(A).

#### Sources:

Stress index, general life satisfaction index, press freedom index, press criticism index, government performance index and index of current economic conditions are ecomplied by Hong Kong Institute of Asia-Pacific Studies at CUHK through a telephone survey conducted from 12 to 21 August 2013. 1,004 Hong Kong people aged 18 or above were successfully interviewed, with a response rate of 45.8% The Chinese University of Hong Kong. All other indices are obtained from the government and related institutions.

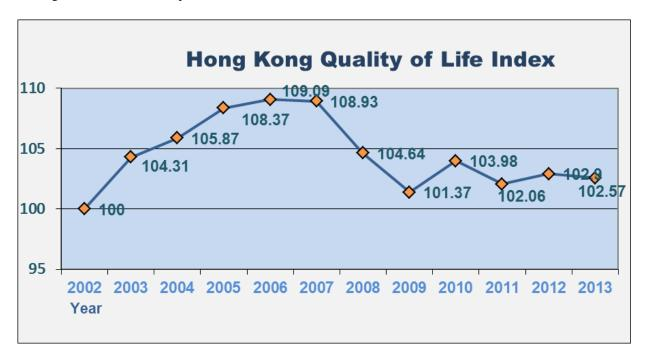
# **Data for Compiling the CUHK Hong Kong Quality of Life Index**

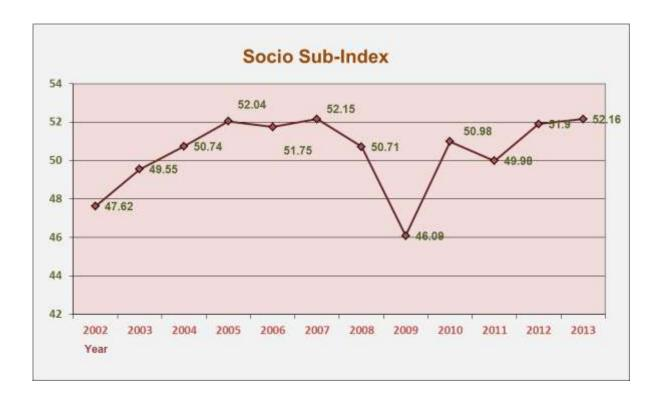
		2002	2004	2005	2006	2007	2008	2009	2010	2011	2012	2013
Soc	ial sub-index											
1.	Standardized mortality rate (per 1000 standard population)	3.80	3.80	3.70	3.50	3.50	3.50	3.40	3.4	3.2	3.2	3.0
2.	Life expectancy at birth (in years)	女:84.5	女:84.7	女: 84.6	女: 85.5	女: 85.5	女: 85.5	女: 85.9	F:86.0	F:86.7	F:86.4	F: 86.6#
	(iii years)	男:78.5	男:79	男: 78.8	男: 79.4	男: 79.4	男:79.3	男: 79.7	M: 80.1	M:80.3	M:80.7	M: 80.9#
3.	Public expenditure on health as a proportion (in percent) of the GDP	2.64	2.70	2.30	2.10	2.20	1.99	2.09	1.99	1.90	2.04	2.17#
4.	Notification rate of notifiable infectious diseases (per 1000 population)	3.73	2.89	2.91	3.27	3.65	2.38	6.85	3.02	3.09	2.38	2.63
5.	Stress index	100.00	79.51	72.95	74.42	72.91	80.36	80.00	75.53	77.45	76.35	75.51
6.	General life satisfaction index	100.00	105.62	109.94	112.47	110.22	107.57	111.66	111.46	109.01	110.10	111.57
7.	Press freedom index	100.00	100.26	101.43	101.55	103.92	103.64	103.54	102.30	101.95	100.72	98.53
8.	Press criticism index	100.00	91.02	78.82	77.25	81.86	83.65	79.15	83.10	86.29	88.77	95.62
9.	Government performance index	100.00	132.23	169.79	176.29	183.48	130.48	145.10	138.62	118.03	129.52	120.13
10.	Overall crime rate (per 1000 population)	11.18	11.81	11.37	11.83	11.67	11.25	11.08	10.76	10.74	10.61	10.15
Eco	nomic sub-index											
11.	Housing affordability ratio	4.68	5.31	6.22	5.88	6.83	7.67	8.19	10.22	11.44	12.79	14.19
12.	Real rental index	87.97	84.55	93.11	96.68	105.27	114.54	98.99	115.38	122.68	125.43	130.28
13.	Unemployment rate	7.34	6.76	5.55	4.69	3.92	3.68	5.17	4.20	3.39	3.31	3.30
14.	Index of current economic conditions	76.55	99.95	109.75	109.48	116.70	81.55	83.40	96.22	88.50	89.72	95.74
15.	Real wage index	117.53	116.35	115.78	115.48	116.08	116.68	116.30	115.45	118.65	120.58	120.83
16.	Public expenditure on education as a proportion (in percent) of the GDP	4.10	4.40	4.00	3.80	3.50	3.40	4.50	3.30	3.30	3.32	3.80
17.	Age participation rate for first-degree programmes in local universities (in percent)	17.04	17.50	17.60	18.50	18.70	18.50	18.50	18.70	19.40	20.20	20.60
Fny	vironmental sub-index											
	Air index	46.90	49.32	45.10	45.68	45.77	44.83	42.26	42.78	44.27	41.58	42.88*
	Water index	74.40	78.30	80.80	80.80	80.70	81.70	81.40	84.20	87.07	85.61	85.63*
	Noise index (per 1000 population)	1.84	1.63	1.24	1.28	1.15	1.07	1.02	0.97	0.91	0.96	0.95*
21.	Recycle rate of municipal solid waste	36.30	40.35	43.09	45.59	44.96	47.58	49.30	51.95	53.65	53.13	52.91*

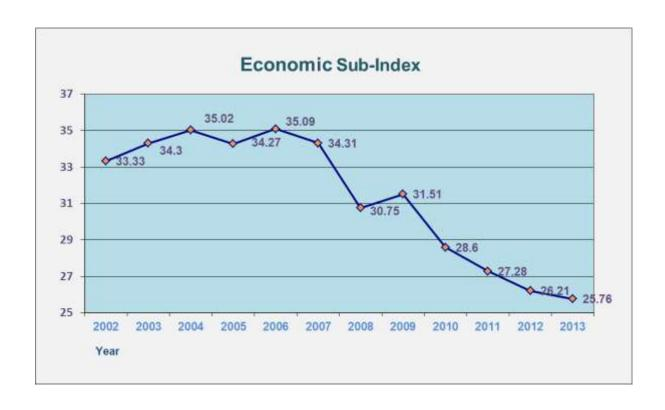
Forecasted figure Provisional figure Revised figure #

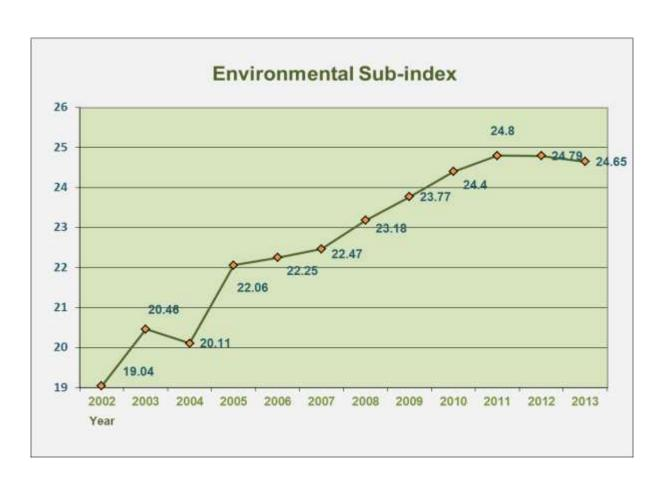
## Appendix 3.1: Line Charts of CUHK Hong Kong Quality of Life Index and Sub-indices

The higher the rate, the better performance for the indicator



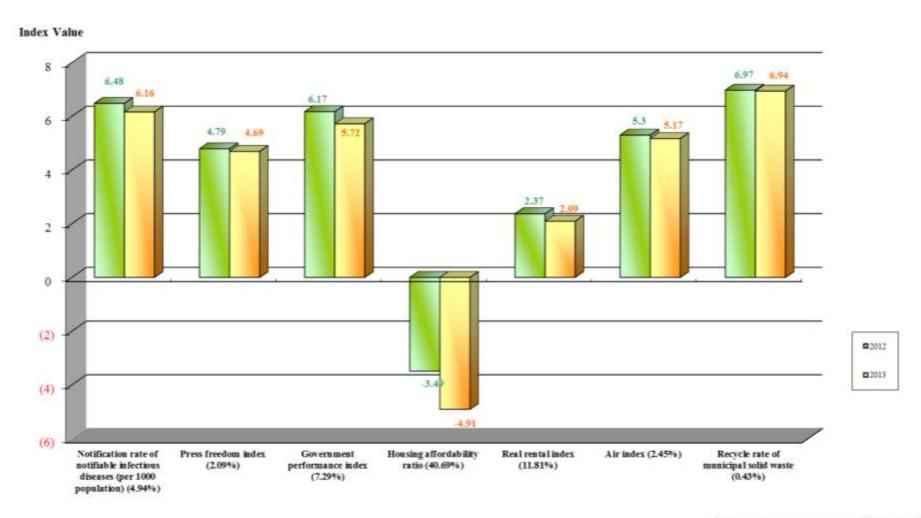






### Appendix 4

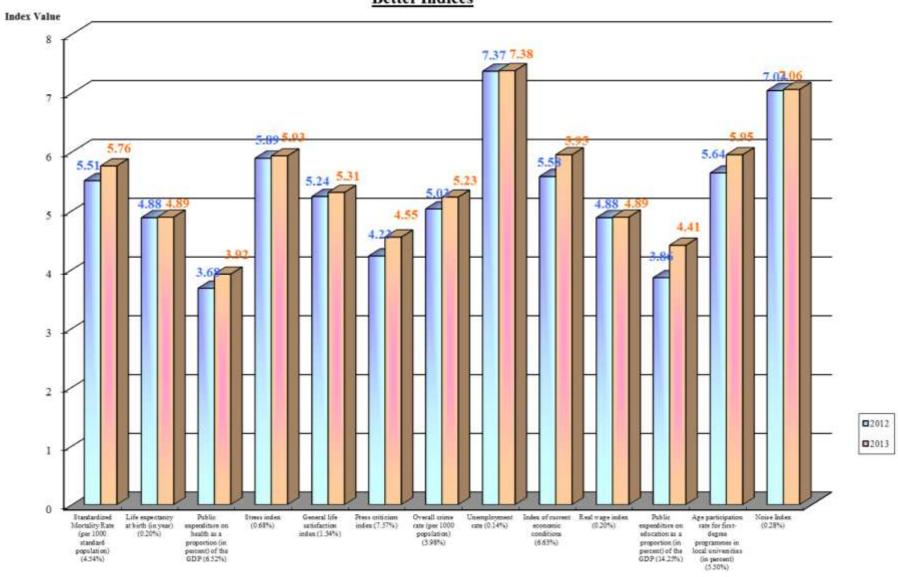
## 2012-2013 Quality of Life Indices Worse Indices



(%) percentage decrease between 2012 and 2013

## Appendix 5

## 2012-2013 Quality of Life Indices Better Indices



(%) percentage increase between 12 and 13

#### **Working Group of the CUHK Hong Kong Quality of Life Index**

Prof. Wong Hung

Director, Centre for Quality of Life;

Associate Professor,

Department of Social Work, CUHK

Tel: 3943-7510

Email: hwong@cuhk.edu.hk

Prof. Chu S.C. Donna Associate Professor, School of Journalism and Communication, CUHK

Tel: 3943-1908

Email: donnachu@cuhk.edu.hk

Prof. Lee S.N. Paul

Professor,

School of Journalism and Communication, CUHK

Tel: 3943-6234

Email: plee@cuhk.edu.hk

Prof. Ng Sai Leung Associate Professor,

Department of Geography and Resource

Management, CUHK

Tel: 3943-6527

Email: slng@cuhk.edu.hk

Prof. Tsou Jin Yeu

Professor,

School of Architecture, CUHK

Tel: 3943-6558

Email: jinyeutsou@cuhk.edu.hk

Prof. Chong Tai Leung Associate Professor,

Department of Economics, CUHK

Tel: 3943-8193

Email: chong2064@cuhk.edu.hk

Prof. Kwong Kai Sun Associate Professor,

Department of Economics, CUHK

Tel: 3943-8198

Email: kaisunkwong@cuhk.edu.hk

Prof. Mak W.S. Winnie Associate Professor,

Department of Psychology, CUHK

Tel: 3943-6577

Email: wwsmak@psy.cuhk.edu.hk

Prof. Ting Kwok Fai

Professor,

Department of Sociology, CUHK

Tel: 3943-6626

Email: kfting@cuhk.edu.hk

Dr. Zhang Y. Nick Research Associate

Centre for Quality of Life, CUHK

Tel: 3943-3400

Email: zhangyin@cuhk.edu.hk