Appendix 1: CUHK Hong Kong Quality of Life Index

	2002 (Base vear)	2003	2004	2005	2006	2007	2008	2009	2010	2011	2011 compared with 2010
Social sub-index	year)										
1. Standardized mortality rate (per 1000 standard population)	4.76	4.63	4.63	4.76	5.02	5.02	5.02	5.15	5.15	5.4#	Better
2. Life expectancy at birth (in year)	4.76	4.75	4.78	4.77	4.81	4.81	4.81	4.83	4.85	4.88#	Better
3. Public expenditure on health as a proportion (in percent) of the GDP	4.76	4.76	4.76	4.05	3.70	3.88	3.53	4.05	3.88	4.05	Better
 Notification rate of notifiable infectious diseases (per 1000 population) 	4.76	6.55	5.83	5.81	5.35	4.86	6.48	0.78	5.67	5.58	Worse
5. Stress index	4.76	5.30	5.74	6.05	5.98	6.05	5.69	5.71	5.92	5.83	Worse
6. General life satisfaction index	4.76	4.79	5.03	5.23	5.35	5.25	5.12	5.31	5.31	5.19	Worse
7. Press freedom index	4.76	4.82	4.77	4.83	4.83	4.95	4.93	4.93	4.87	4.85	Worse
8. Press criticism index	4.76	4.94	4.33	3.75	3.68	3.90	3.98	3.77	3.96	4.11	Better
9. Government performance index	4.76	4.91	6.29	8.08	8.39	8.73	6.21	6.91	6.60	5.62	Worse
10. Overall crime rate (per 1000 population)	4.76	3.99	4.49	4.68	4.48	4.55	4.73	4.80	4.94	4.97	Better
Social sub-index	47.62	49.44	50.65	52.01	51.59	52.00	50.5	46.24	51.15	50.48	Worse
Economic sub-index											
11. Housing affordability ratio	4.76	4.95	4.12	3.19	3.54	2.58	1.72	1.18	-0.87	-2.12	Worse
12. Real rental index	4.76	5.21	4.95	4.20	4.00	3.51	2.98	3.87	2.94	2.52	Worse
13. Unemployment rate	4.76	4.38	5.14	5.92	6.48	6.98	7.13	6.17	6.80	7.32	Better
14. Index of current economic conditions	4.76	5.06	6.22	6.82	6.81	7.26	5.07	5.19	5.98	5.50	Worse
15. Real wage index	4.76	4.77	4.71	4.69	4.68	4.70	4.73	4.71	4.68	4.81	Better
16. Public expenditure on education as a proportion (in percent) of the GDP	4.76	4.99	4.99	4.53	4.41	4.06	3.95	5.22	3.83	3.83	Same
 Age participation rate for first-degree programmes in local universities (in percent) 	4.76	4.94	4.89	4.92	5.17	5.22	5.17	5.17	5.22	5.42	Better
Economic sub-index	33.32	34.30	35.02	34.27	35.09	34.31	30.75	31.51	28.58	27.28	Worse
Environmental sub-index											
18. Air index	4.76	4.45	4.51	4.94	4.88	4.87	4.97	5.23	5.18	5.03	Worse
19. Water index	4.76	4.84	5.01	5.16	5.17	5.16	5.23	5.21	5.39	5.57*	Better
20. Noise index (per 1000 population)	4.76	5.82	5.30	6.31	6.22	6.54	6.74	6.87	7.02	7.16	Better
21. Recycle rate of municipal solid waste	4.76	5.35	5.29	5.65	5.98	5.90	6.24	6.46	6.81	7.04*	Better
Environmental sub-index	19.04	20.46	20.11	22.06	22.25	22.47	23.18	23.77	24.40	24.80	Better
Quality of Life index	100.00	104.20	105.78	108.34	108.93	108.78	104.43	101.52	104.13	102.56	Worse

^{Note1} The higher the score, the better the performance of the indicator.
* Forecasted figure
Provisional figure
Revised figure

Appendix 2: Composition of and Data for Compiling the CUHK Hong Kong Quality of Life Index

SOCIAL SUB-INDEX

- 1. Standardized mortality rate (per 1000 standard population)⁽¹⁾ refers to the number of deaths per 1000 standard population.
- 2. Life expectancy at birth (in years) refers to the life expectancy at birth for males and females.
- 3. Public expenditure on health as a proportion (in percent) of the GDP.
- 4. Notification rate of notifiable infectious diseases (per 1000 population) refers to the number of notified infectious diseases per 1000 population.
- 5. Stress index refers to the stress that the Hong Kong people are facing (base rate = 100).
- 6. General life satisfaction index refers to the degree of satisfaction of Hong Kong people with their current lives (base rate = 100).
- 7. Press freedom index refers to the degree of press freedom in Hong Kong (base rate = 100).
- 8. Press criticism index refers to the frequency of criticisms by the press of the Hong Kong Corporation, the Hong Kong SAR Government, and the People's Republic of China Government (base rate = 100).
- 9. Government performance index refers to the degree of satisfaction of Hong Kong people with the performance of Hong Kong SAR Government (base rate = 100).
- 10. Overall crime rate (per 1000 population) refers to the total number of violent and non-violent crimes reported per 1000 population.

ECONOMIC SUB-INDEX

- 11. Housing affordability ratio refers to the annual average of affordable property price (i.e. average property price times 39.9 sq. feet, divided by monthly medium income times 12).
- 12. Real rental index refers to the real rental index for the Hong Kong property market.
- 13. Unemployment rate refers to the seasonally adjusted unemployment rate (in percent).
- 14. Index of current economic conditions refers to the public attitude towards economic conditions in Hong Kong.
- 15. Real wage index⁽²⁾ refers to the real wages for employees up to supervisory level (excluding managerial and professional employees) in all selected industry sectors.
- 16. Public expenditure on education as a proportion (in percent) of the GDP.
- 17. Age participation rate for first-degree programmes in local universities (in percent).

ENVIRONMENTAL SUB-INDEX

- 18. Air index refers to the daily air pollution index.
- 19. Water index refers to the percentage of rivers in Hong Kong categorized as 'good' and 'excellent' by the monitoring station.
- 20. Noise index (per 1000 population) refers to the number of noise complaints received by the Environmental Protection Department and the Police per 1000 population.
- 21. Recycle rate of municipal solid waste refers to the recycle rate (in percent) of solid waste from households and from commercial and industrial sources.

Notes:

- ⁽¹⁾ Standardized mortality rate is compiled based on the world standard population published in the 1997-1999 *World Health Statistics Annual*.
- ⁽²⁾ The real wage index is derived by deflating the nominal wage indices by the CPI(A).

Sources:

Stress index, general life satisfaction index, press freedom index, press criticism index, government performance index and index of current economic conditions are complied by the Faculty of Social Science of The Chinese University of Hong Kong. All other indices are obtained from the government and related institutions.

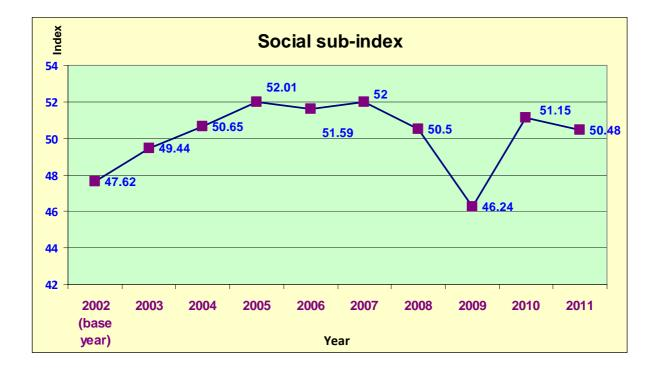
Data for Compiling the CUHK Hong Kong Quality of Life Index

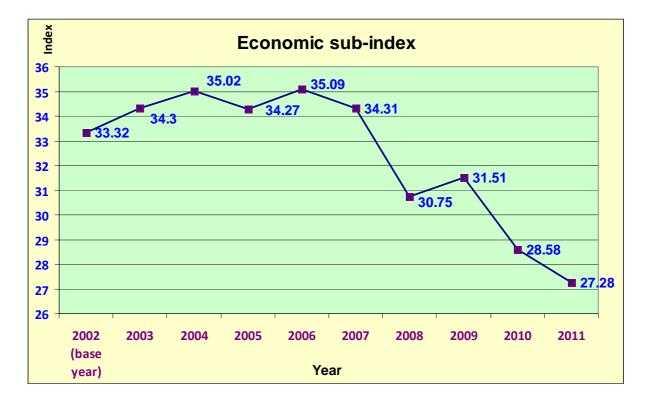
	2002	2003	2004	2005	2006	2007	2008	2009	2010	2011
Social sub-index										
 Standardized mortality rate (per 1000 standard population) 	3.70	3.80	3.80	3.70	3.50	3.50	3.50	3.40	3.4	3.2#
 Life expectancy at birth (in years) 	F: 84.5	F : 84.3	F : 84.7	F: 84.6	F: 85.5	F: 85.5	F: 85.5	F: 85.9	F:86.0	F:86.7#
y curs)	M: 78.6	M: 78.5	M: 79	M: 78.8	M: 79.4	M: 79.4	M:79.3	M: 79.7	M: 80.1	M:80.5 #
11. Public expenditure on health as a proportion (in percent) of the GDP	2.70	2.70	2.70	2.30	2.10	2.20	2.00	2.30	2.20	2.30
 Notification rate of notifiable infectious diseases (per 1000 population) 	3.73	2.33	2.89	2.91	3.27	3.65	2.38	6.85	3.02	3.09
4. Stress index	100.00	88.75	79.51	72.95	74.42	72.91	80.36	80.00	75.53	77.45
5. General life satisfaction index	100.00	100.68	105.62	109.94	112.47	110.22	107.57	111.66	111.46	109.01
6. Press freedom index	100.00	101.22	100.26	101.43	101.55	103.92	103.64	103.54	102.30	101.95
7. Press criticism index	100.00	103.75	91.02	78.82	77.25	81.86	83.65	79.15	83.10	86.29
8. Government performance index	100.00	103.23	132.23	169.79	176.29	183.48	130.48	145.10	138.62	118.03
 Overall crime rate (per 1000 population) 	11.18	12.99	11.81	11.37	11.83	11.67	11.25	11.08	10.76	10.68
Economic sub-index										
10. Housing affordability ratio	4.68	4.49	5.31	6.22	5.88	6.82	7.67	8.20	10.22	11.44
11. Real rental index	87.97	79.67	84.55	93.11	96.68	105.27	114.54	98.99	115.38	122.68
12. Unemployment rate	7.34	7.93	6.76	5.55	4.69	3.92	3.68	5.17	4.20	3.39
13. Index of current economic conditions	76.55	81.32	99.95	109.75	109.48	116.70	81.55	83.40	96.22	88.50
14. Real wage index	117.53	117.70	116.35	115.78	115.48	116.08	116.68	116.30	115.45	118.65
 Public expenditure on education as a proportion (in percent) of the GDP 	4.10	4.40	4.40	4.00	3.80	3.50	3.40	4.50	3.30	3.30
 Age participation rate for first-degree programmes in local universities (in percent) 	17.04	17.70	17.50	17.60	18.50	18.70	18.50	18.50	18.70	19.40
Environmental sub-index										
17. Air index	46.90	49.93	49.32	45.10	45.68	45.77	44.83	42.26	42.78	44.27
18. Water index	74.40	75.60	78.30	80.80	80.80	80.70	81.70	81.40	84.20	87.07*
19. Noise index (per 1000 population)	1.84	1.43	1.63	1.24	1.28	1.15	1.07	1.02	0.97	0.91
20. Recycle rate of municipal solid waste	36.30	40.82	40.35	43.09	45.59	44.96	47.58	49.30	51.95	53.65*

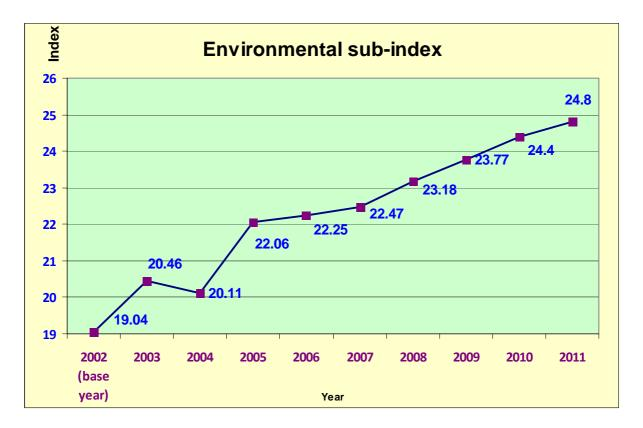
Forecasted figure Provisional figure Revised figure *

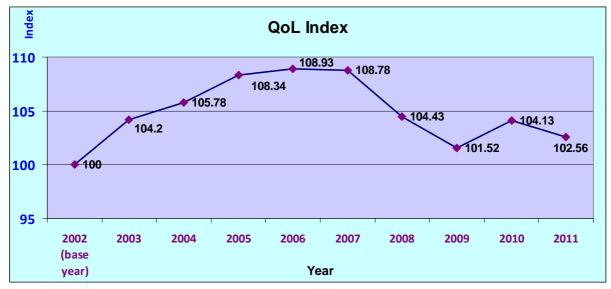
#

Appendix 3.1: Line Charts of CUHK Hong Kong Quality of Life Index and Sub-indices The higher the rate, the better performance for the indicator

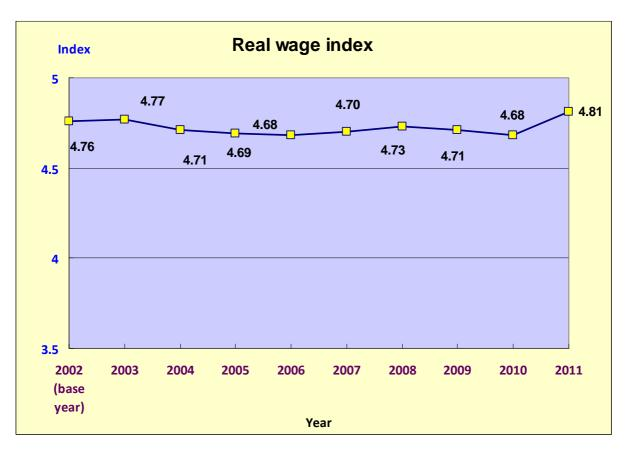


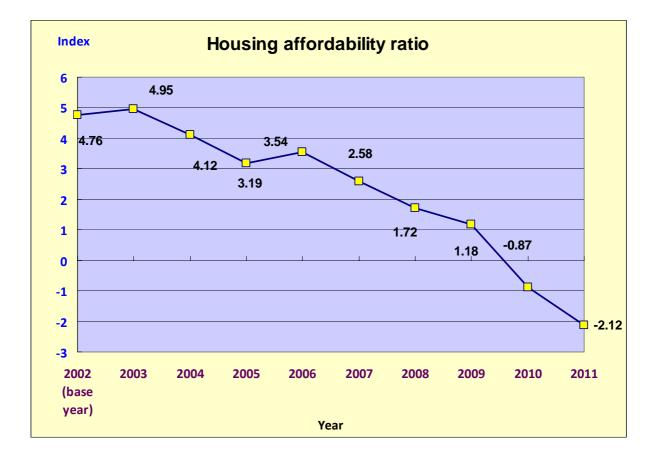


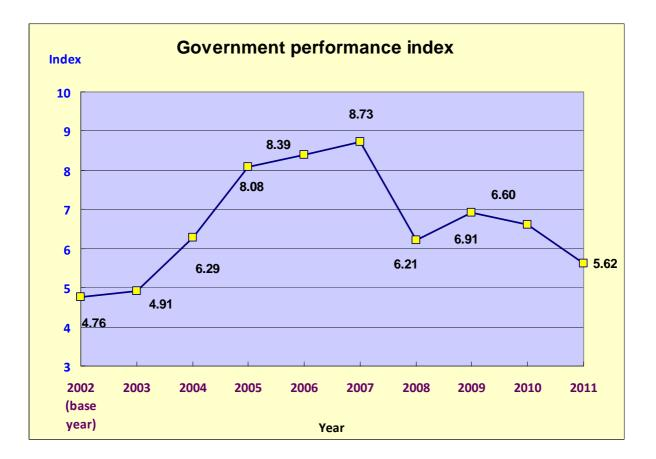








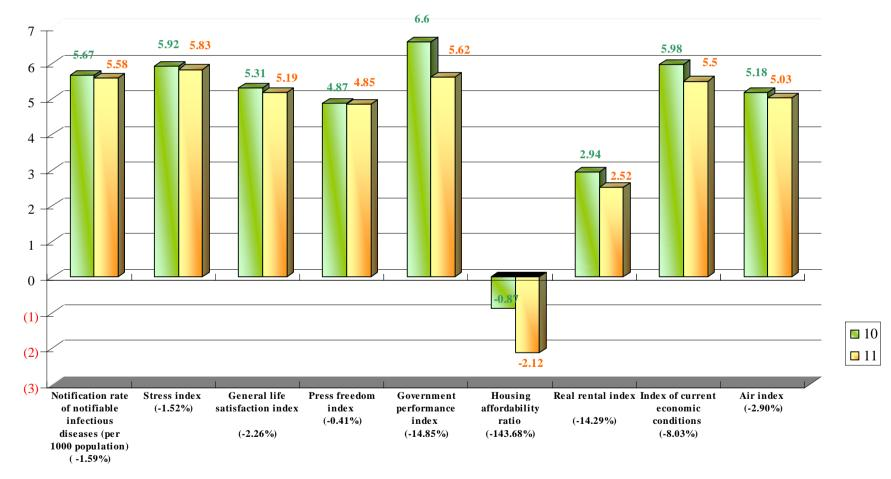




Appendix 4

2010-2011 Quality of Life Indices Worse Indices

Quality of Life Index

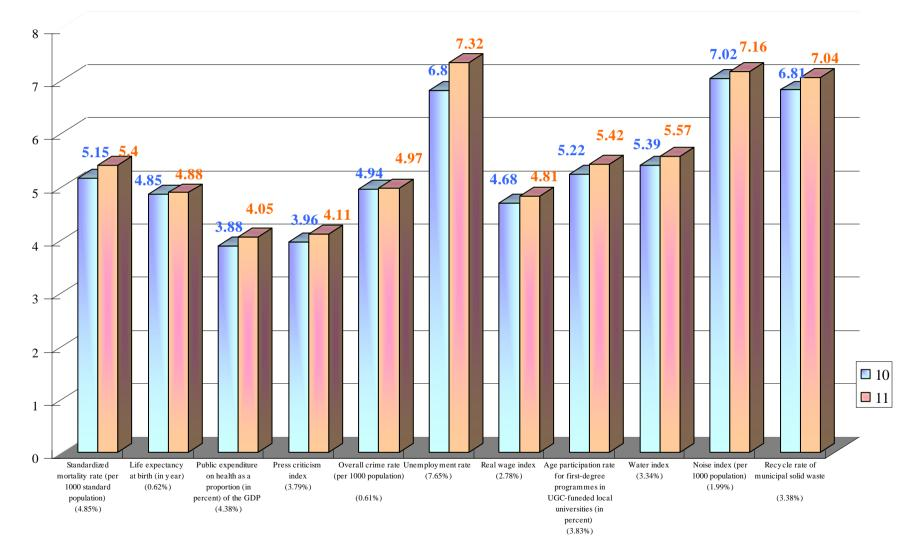


()% decrease between 10 and 11

Appendix 5

2010-2011 Quality of Life Indices Better Indices

Quality of Life Index



()% increase between 10 and 11

Working Group of the CUHK Hong Kong Quality of Life Index

Prof. Ng Sai Leung Director, Centre for Quality of Life Associate Professor, Department of Geography and Resource Management, CUHK Tel: 3943-6527 Email: <u>slng@cuhk.edu.hk</u>

Prof. Ting Kwok Fai Professor, Department of Sociology, CUHK Tel: 3943-6626 Email: <u>kfting@cuhk.edu.hk</u>

Prof. Ng Kai Hon Assistant Professor, Department of Government and Public Administration, CUHK Tel.: 3943-7486 Email: <u>kaihonng@cuhk.edu.hk</u>

Prof. Sunny K.S. Kwong Associate Professor, Department of Economics, CUHK Tel: 3943-8198 Email: <u>kaisunkwong@cuhk.edu.hk</u>

Prof. Paul S.N. Lee Dean, Faculty of Social Science Professor, School of Journalism and Communication, CUHK Tel: 3943-6234 Email: <u>plee@cuhk.edu.hk</u> Prof. Winnie W.S. Mak Associate Professor, Department of Psychology, CUHK Tel: 3943-6577 Email: wwsmak@psy.cuhk.edu.hk

Prof. Ma Ngok Associate Professor, Department of Government and Public Administration, CUHK Tel: 3943-7483 Email: <u>mangok@cuhk.edu.hk</u>

Prof. Tsou Jin Yeu Professor, School of Architecture, CUHK Tel: 3943-6558 Email: jinyeutsou@cuhk.edu.hk

Prof. Chong Tai Leung Associate Professor, Department of Economics, CUHK Tel: 3943-8193 Email: <u>chong2064@cuhk.edu.hk</u>